

OPHTHALMOLOGY RESIDENCY FEBRUARY 2024

Gender & Ethnicity Data



Association of University Professors of Ophthalmology



Gender of Registrants

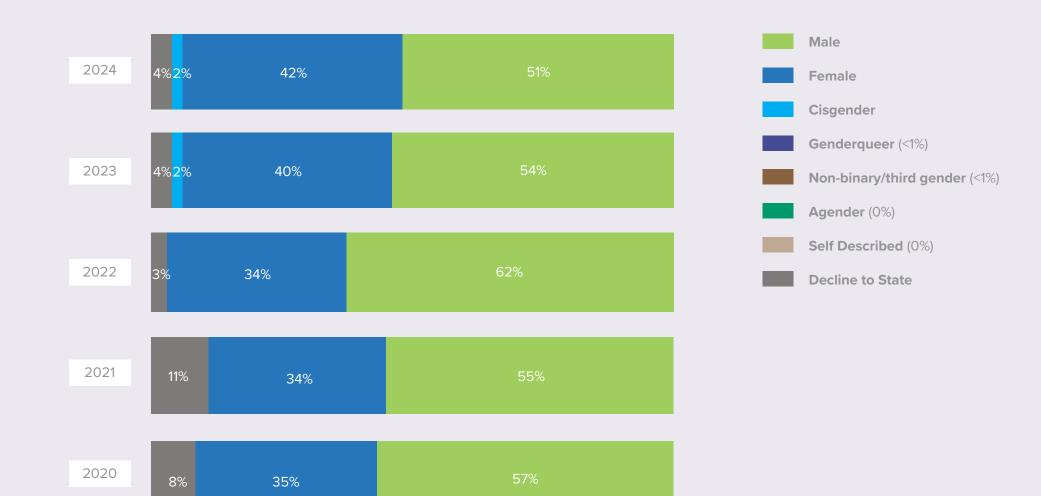
0%

20%





Association of University Professors of Ophthalmology



60%

80%

100%

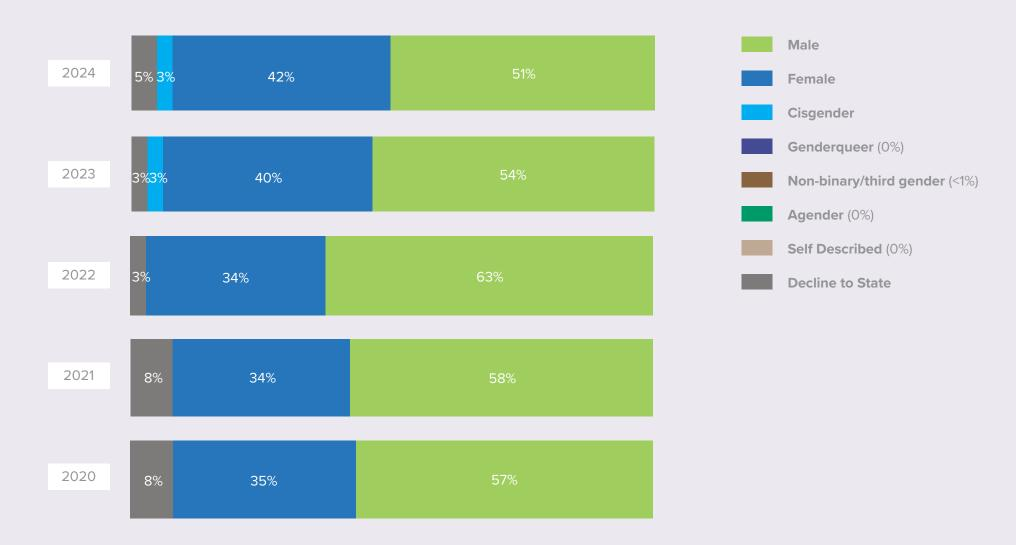
40%

Gender of Participants





Association of University Professors of Ophthalmology



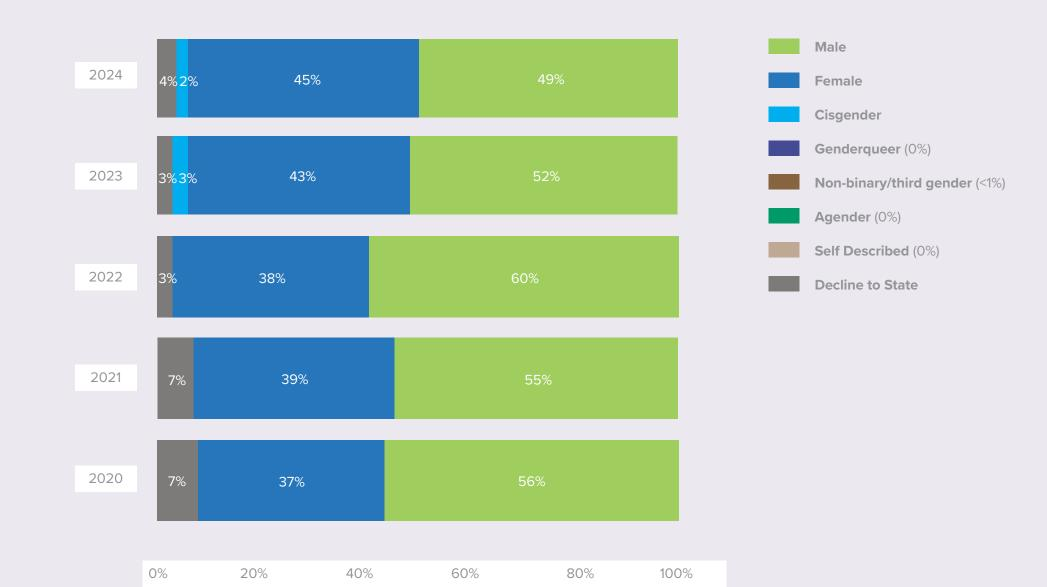
0% 20% 40% 60% 80% 100%

Gender of Matched





Association of University Professors of Ophthalmology



Gender 2024 by Pool



Professors of Ophthalmology



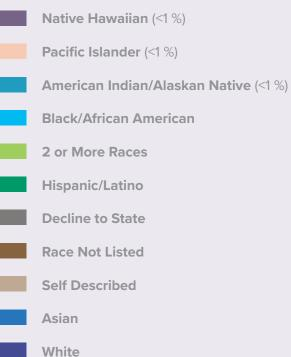
60% **Self Described** (0%) Male Registrants 51% 51% 49% 50% 45% Female Registrants 42% 42% 40% 10% 5% Decline to State 5% 4% **4%** 3% Cisgender Registrants 2% 2% Genderqueer and Non-binary/third gender <1% <1% <1% 0% REGISTRANTS PARTICIPANTS MATCHED

Ethnicity Registrants





2% 1% 2024 43% 31% 12% 5% <mark>7%</mark> 1% 1% 2023 9% 46% 31% 10% 4% 6% 2022 9% 5% <mark>6%</mark> 51% 28% 10% 2021 5% <mark>5%</mark> 45% 28% 7% 2020 8.1% 5.5%<mark>3.8</mark> 45.3% 2.1% 11.1% 0% 20% 40% 60% 80% 100%

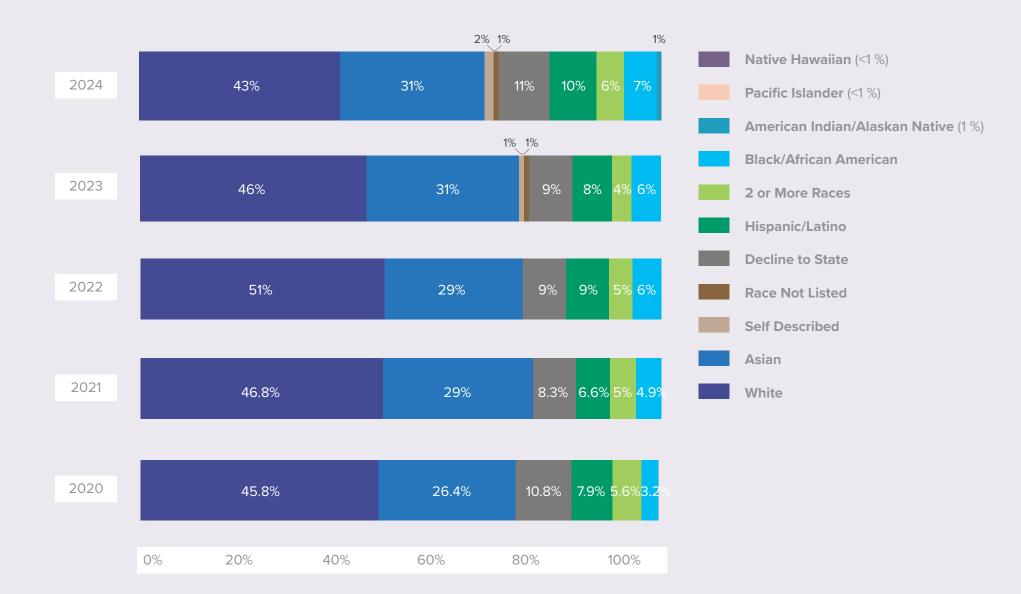


Ethnicity Participants



Professors of Ophthalmology





Ethnicity Matched



Professors of Ophthalmology





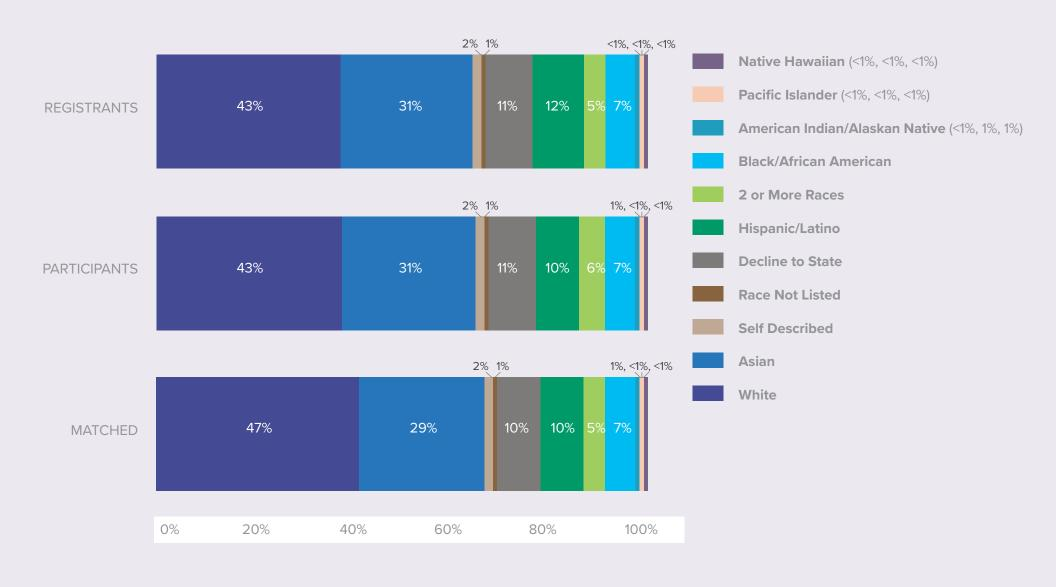


Ethnicity 2024 by Pool





Association of University Professors of Ophthalmology



WWW.SFMATCH.ORG





